

# **DAILY BULLION REPORT**

1 Dec 2023

- BULLDEX
- GOLD
- SILVER



Kedia Stocks & Commodities Research Pvt. Ltd.







#### **BULLDEX SNAPSHOT**

Commodity	Expiry	Open	High	Low	Close	% Change
MCXBULLDEX	22-Dec-23	16515.00	16515.00	16439.00	16464.00	-0.05
MCXBULLDEX	24-Jan-24	0.00	0.00	0.00	16640.00	-0.14

#### **BULLION SNAPSHOT**

Commodity	Expiry	Open	High	Low	Close	% Change
GOLD	5-Feb-24	62756.00	62842.00	62530.00	62640.00	-0.27
GOLD	5-Apr-24	63093.00	63205.00	62925.00	63040.00	-0.18
GOLDMINI	5-Jan-24	62547.00	62620.00	62340.00	62467.00	-0.13
GOLDMINI	5-Feb-24	62702.00	62800.00	62531.00	62638.00	-0.20
SILVER	5-Mar-24	77170.00	77585.00	77066.00	77515.00	0.31
SILVER	3-May-24	78301.00	78673.00	78250.00	78596.00	0.26
SILVERMINI	29-Feb-24	77150.00	77390.00	76925.00	77327.00	5.36
SILVERMINI	30-Apr-24	78228.00	78489.00	78053.00	78416.00	4.05

## **OPEN INTEREST SNAPSHOT**

Commodity	Expiry	% Change	% Oi Change	Oi Status
MCXBULLDEX	22-Dec-23	-0.05	1.97	Fresh Selling
MCXBULLDEX	24-Jan-24	-0.14	0.00	Long Liquidation
GOLD	5-Feb-24	-0.27	0.79	Fresh Selling
GOLD	5-Apr-24	-0.18	17.92	Fresh Selling
GOLDMINI	5-Jan-24	-0.13	5.20	Fresh Selling
GOLDMINI	5-Feb-24	-0.20	3.04	Fresh Selling
SILVER	5-Mar-24	0.31	8.52	Fresh Buying
SILVER	3-May-24	0.26	6.12	Fresh Buying
SILVERMINI	29-Feb-24	0.28	5.36	Fresh Buying
SILVERMINI	30-Apr-24	0.21	4.05	Fresh Buying

## INTERNATIONAL BULLION SNAPSHOT

Commodity	Open	High	Low	Close	% Change
Gold \$	2044.71	2047.28	2031.57	2040.17	-0.10
Silver \$	24.96	25.37	24.93	25.36	1.69

#### **RATIOS**

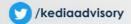
Ratio	Price	Ratio	Price	Ratio	Price
Gold / Silver Ratio	80.81	Silver / Crudeoil Ratio	12.10	Gold / Copper Ratio	86.76
Gold / Crudeoil Ratio	9.78	Silver / Copper Ratio	107.36	Crudeoil / Copper Ratio	8.87

Disclaimer: http://bit.ly/2ziDavw















## Important levels for Jewellery/Bullion Dealers



Booking Price for Sellers	Booking Price for Buyers
62950.00	62330.00
63160.00	62120.00



Booking Price for Sellers	Booking Price for Buyers
78235.00	76795.00
78995.00	76035.00



Booking Price for Sellers	Booking Price for Buyers
83.49	83.13
83.71	82.91



Booking Price for Sellers	Booking Price for Buyers		
2055.40	2030.10		
2068.30	2017.20		



Booking Price for Sellers	Booking Price for Buyers		
25.84	25.02		
26.15	24.71		

# Click here for download Kedia Advisory Special Research Reports

















Disclaimer: http://bit.ly/2ziDavw











## **Technical Snapshot**



## SELL GOLD FEB @ 62800 SL 63000 TGT 62500-62300. MCX

## **Observations**

Gold trading range for the day is 62360-62980.

Gold dropped as dollar index strengthened to 103.3 after inflation figures for Euro Area came below forecasts.

The recent remarks from several Federal Reserve officials suggested that the central bank may be done raising interest rates

Fed's Waller flagged a possible rate cut in the months ahead and Fed's Mester saw clear progress in getting inflation to 2%.

Pending home sales in the US declined 1.5% month-over-month in October 2023

#### OI & Volume



GOLD APR-FEB	400.00
GOLDMINI FEB-JAN	171.00

## **Trading Levels**

Commodity	Expiry	Close	R2	R1	PP	\$1	\$2
GOLD	5-Feb-24	62640.00	62980.00	62810.00	62670.00	62500.00	62360.00
GOLD	5-Apr-24	63040.00	63335.00	63185.00	63055.00	62905.00	62775.00
GOLDMINI	5-Jan-24	62467.00	62755.00	62610.00	62475.00	62330.00	62195.00
GOLDMINI	5-Feb-24	62638.00	62925.00	62780.00	62655.00	62510.00	62385.00
Gold \$		2040.17	2055.71	2048.43	2040.00	2032.72	2024.29

Disclaimer: http://bit.ly/2ziDavw













## **Technical Snapshot**



## SELL SILVER MAR @ 78000 SL 78800 TGT 77200-76500. MCX

#### **Observations**

Silver trading range for the day is 76870-77910.

Silver steadied on hopes that Fed would likely cut interest rates by the first half of next year.

Fed's Waller said that current monetary settings are restrictive enough, and flagged a possible rate cut in the coming months.

New estimates showed that the US GDP expanded by 5.2% from the earlier quarter in Q3, above earlier estimates

The Silver Institute stated that global mined silver production is expected to drop by 2% in 2023

#### OI & Volume



## **Spread**

SILVER MAY-MAR	1081.00
SILVERMINI APR-FEB	1089.00

## **Trading Levels**

Commodity	Expiry	Close	R2	R1	PP	\$1	\$2
SILVER	5-Mar-24	77515.00	77910.00	77715.00	77390.00	77195.00	76870.00
SILVER	3-May-24	78596.00	78930.00	78760.00	78505.00	78335.00	78080.00
SILVERMINI	29-Feb-24	77327.00	77680.00	77505.00	77215.00	77040.00	76750.00
SILVERMINI	30-Apr-24	78416.00	78755.00	78585.00	78320.00	78150.00	77885.00
Silver \$		25.36	25.66	25.51	25.22	25.07	24.78

Disclaimer: http://bit.ly/2ziDavw











Gold dropped as dollar index strengthened to 103.3 benefiting from a falling Euro after inflation figures for the Euro Area came below forecasts. The recent remarks from several Federal Reserve officials suggested that the central bank may be done raising interest rates and continue to act as a tailwind for the Gold price. Fed Governor Christopher Waller flagged a possible rate cut in the months ahead and Cleveland Fed President Loretta Mester saw clear progress in getting inflation to 2%.

Asia Gold: Indian dealers widen discounts as wedding season demand slows – Top Asian hubs saw some selling of physical gold as people cashed in on relatively high prices, with lacklustre demand during the wedding season in India prompting dealers to offer steeper discounts. The bullion industry was hoping the momentum seen during the festival of Diwali would continue, but higher prices seem to be hampering wedding season demand. Dealers offered discounts of up to \$6 an ounce over official domestic prices versus last week's \$3 discounts. Premiums in China fell to \$20-\$40 an ounce over global spot prices, which were holding near \$2,000 an ounce. Premiums this week fell from \$43-\$58 quoted last week.

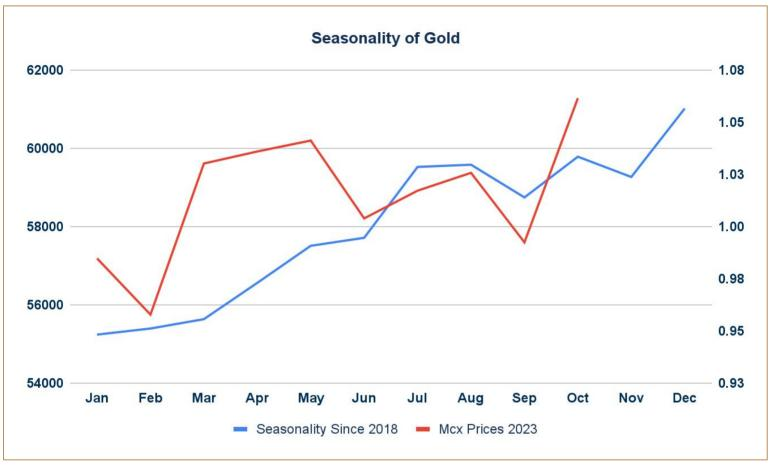
China's Jan Sept gold consumption climbs over 7% on rising investment interest - China's gold consumption in the first three quarters of 2023 climbed 7.32% from a year earlier on increasing demand amid economic recovery, the China Gold Association said. Consumption of the precious metal in the world's largest consumer totaled 835.07 metric tons in the January-September period, with over 66%, or 552.04 tons, in gold jewellery, a rise of 5.72% year-on-year. The rising pace of consumption of gold jewellery slowed down in the third quarter as buyers preferred to take a watchful stance amid lingering high gold prices, according to the association. The People's Bank of China continued to buy gold in September for the eleventh month in a row, increasing its reserves to 2191.55 tons by the end of the third quarter.

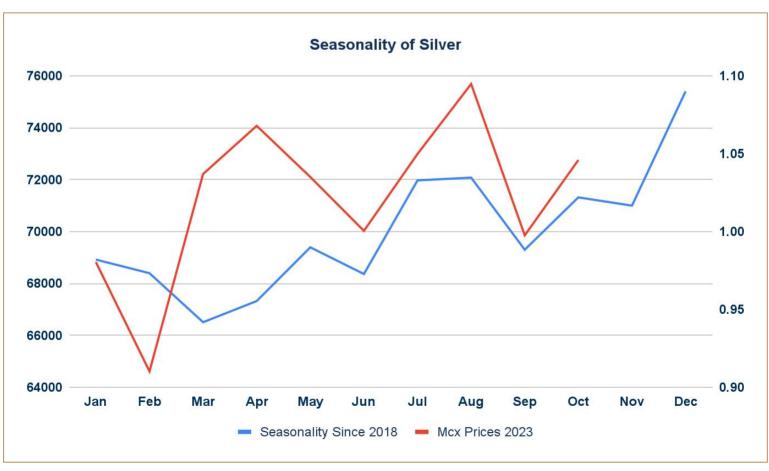
China's net gold imports via Hong Kong drop in October - China's net gold imports via Hong Kong fell for a second consecutive month in October, data showed, as a patchy economic recovery weighed on demand in the key bullion market. Net imports into China, traditionally the biggest gold consumer in the world, fell 23% to 26.793 metric tons in October, compared with 34.757 tons in September, data from the Hong Kong Census and Statistics Department showed. China's consumer prices swung lower in October, as key gauges of domestic demand pointed to weakness not seen since the pandemic, while factory-gate deflation deepened, casting doubts over the chances of a broad-based recovery.












Disclaimer: http://bit.ly/2ziDavw







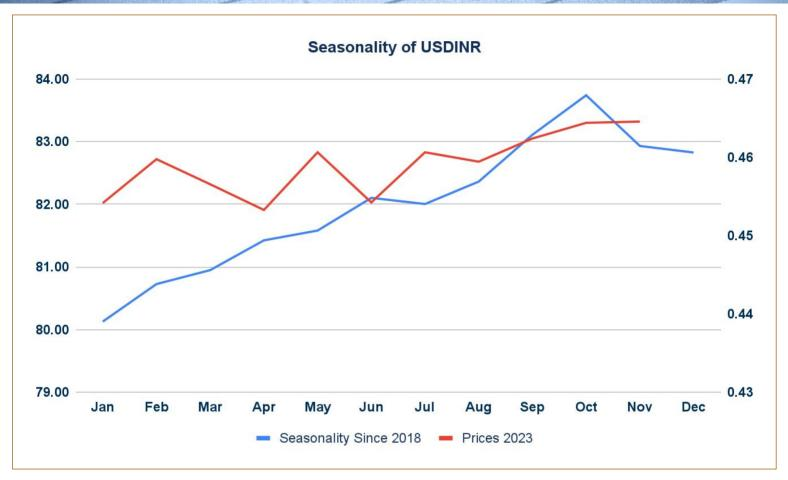




# **USDINR Seasonality & Economical Data**

01 Dec 2023





Date	Curr.	Data
Nov 28	USD	S&P/CS Composite-20 HPI y/y
Nov 28	USD	HPI m/m
Nov 28	USD	CB Consumer Confidence
Nov 28	USD	Richmond Manufacturing Index
Nov 28	USD	FOMC Member Goolsbee Speaks
Nov 28	USD	FOMC Member Waller Speaks
Nov 28	USD	FOMC Member Bowman Speaks
Nov 28	EUR	ECB President Lagarde Speaks
Nov 28	USD	FOMC Member Barr Speaks
Nov 29	USD	Prelim GDP q/q
Nov 29	USD	Prelim GDP Price Index q/q
Nov 29	USD	Goods Trade Balance
Nov 29	USD	Prelim Wholesale Inventories m/m

Date	Curr.	Data
Nov 30	USD	Core PCE Price Index m/m
Nov 30	USD	Unemployment Claims
Nov 30	USD	Personal Income m/m
Nov 30	USD	Personal Spending m/m
Nov 30	USD	FOMC Williams Speaks
Nov 30	USD	Chicago PMI
Nov 30	USD	Pending Home Sales m/m
Nov 30	USD	Natural Gas Storage
Dec 1	USD	FOMC Member Barr Speaks
Dec 1	USD	Final Manufacturing PMI
Dec 1	USD	ISM Manufacturing PMI
Dec 1	USD	ISM Manufacturing Prices
Dec 1	USD	Construction Spending m/m

Disclaimer: http://bit.ly/2ziDavw

in @kediaadvisory







This Report is prepared and distributed by Kedia Stocks & Commodities Research Pvt Ltd. Our SEBI REGISTRATION NUMBER - INH000006156. for information purposes only. The recommendations, if any, made herein are expressions of views and/or opinions and should not be deemed or construed to be neither advice for the purpose of purchase or sale through KSCRPL nor any solicitation or offering of any investment /trading opportunity. These information/opinions/ views are not meant to serve as a professional investment guide for the readers. No action is solicited based upon the information provided herein. Recipients of this Report should rely on information/data arising out of their own investigations. Readers are advised to seek independent professional advice and arrive at an informed trading/investment decision before executing any trades or making any investments. This Report has been prepared on the basis of publicly available information, internally developed data and other sources believed by KSCRPL to be reliable. KSCRPL or its directors, employees, affiliates or representatives do not assume any responsibility for or warrant the accuracy, completeness, adequacy and reliability of such information/opinions/ views. While due care has been taken to ensure that the disclosures and opinions given are fair and reasonable, none of the directors, employees, affiliates or representatives of KSCRPL shall be liable for any direct, indirect, special, incidental, consequential, punitive or exemplary damages, including lost profits arising in any way whatsoever from the information/opinions/views contained in this Report. The possession, circulation and/or distribution of this Report may be restricted or regulated in certain jurisdictions by appropriate laws. No action has been or will be taken by KSCRPL in any jurisdiction (other than India), where any action for such purpose (s) is required. Accordingly, this Report shall not be possessed, circulated and/ or distributed in any such country or jurisdiction unless such action is in compliance with all applicable laws and regulations of such country or jurisdiction. KSCRPL requires such a recipient to inform himself about and to observe any restrictions at his own expense, without any liability to KSCRPL. Any dispute arising out of this Report shall be subject to the exclusive jurisdiction of the Courts in India.



## **KEDIA STOCKS & COMMODITIES RESEARCH PVT LTD**

Mumbai, India

SEBI REGISTRATION NUMBER - INHO00006156

For more details, please contact: +91 93234 06035 / 96195 51022

Email: info@kediaadvisory.com

Regd.Off.: 1, 2, 3 & 4, 1st Floor, Tulip Bldg, Flower Valley Complex, Khadakpada Circle, Kalyan-(W), Mumbai-421301